

# 1211 CLIFFORD BALL DRIVE

BUILDING VI

## CLINTON COMMERCE PARK

CLINTON, PA 15026



49,946 SF+

For more information, please contact:

### KIM CLACKSON

Executive Vice President 412.471.3018 kim.clackson@cbre.com

## MATT CLACKSON

Senior Vice President 412.471.4069 matt.clackson@cbre.com

### **JOSH SINGER**

Associate 412.496.7255 josh.singer@cbre.com

# INDUSTRIAL PARK AERIAL



# AREA SITE PLAN

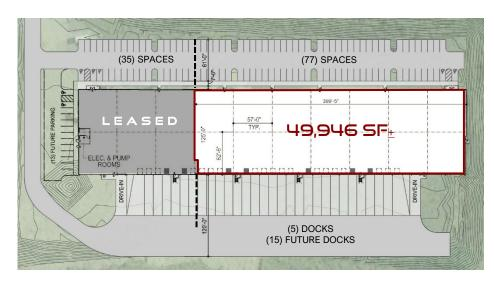


© 2025 CBRE, Inc. All rights reserved. This information has been obtained from sources believed reliable, but has not been verified for accuracy or completeness. You should conduct a careful, independent investigation of the property and verify all information. Any reliance on this information is solely at your own risk. CBRE and the CBRE logo are service marks of CBRE, Inc. All other marks displayed on this document are the property of their respective owners, and the use of such logos does not imply any affiliation with or endorsement of CBRE.



301 Grant Street Suite 4000 Pittsburgh, PA 15219 cbre.com

# H9,946 SF+ AVAILABLE





Total Building Size:

Available Space:

Clear Height:

Truck Court:

Dock Doors:

Walls:

Drive-In Doors:

Concrete Slab:

Warehouse Lighting:

Column Spacing:

Fire Protection System:

Office:

71,250 SF+

49,946 SF+

**Build to Suit** 

120' deep

ESFR K-17 System

1 (12' x 14')

6", 3500 PSI

leveler. (15 future docks)

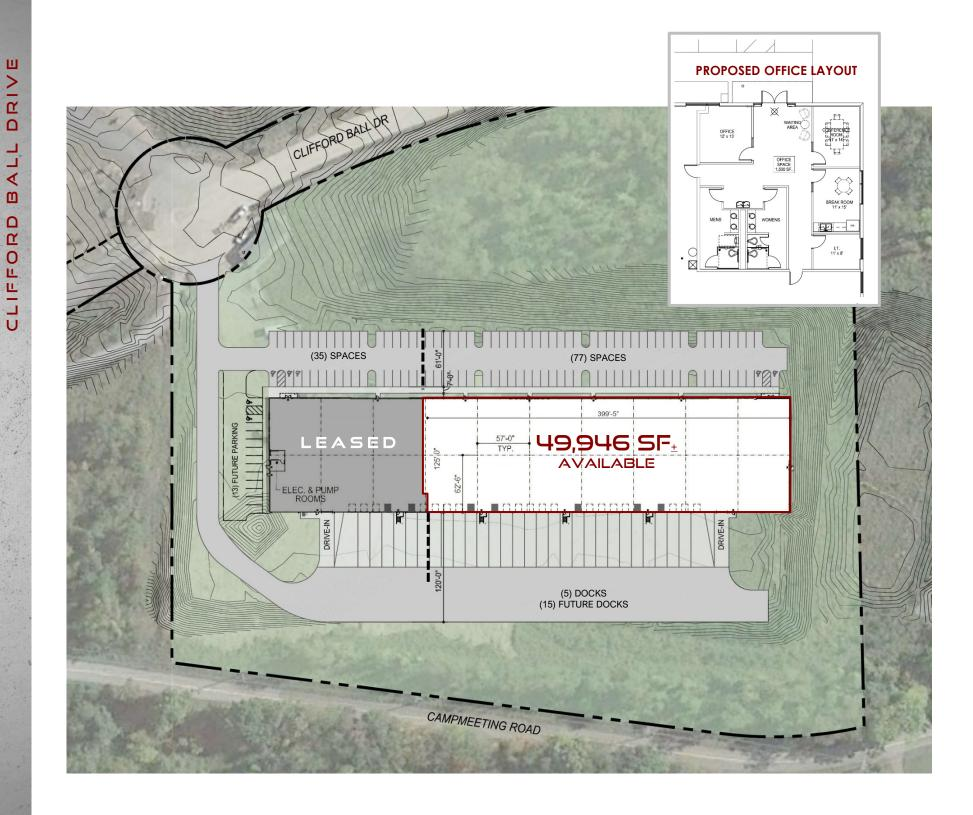
28' after Loading Bay

Warehouse Bays: 57'x 62'6"

5 Existing with 30,000-lb. mechanical

7-1/4" Concrete Tilt-Wall Panels

LED High Bay Fixtures, 25 FC

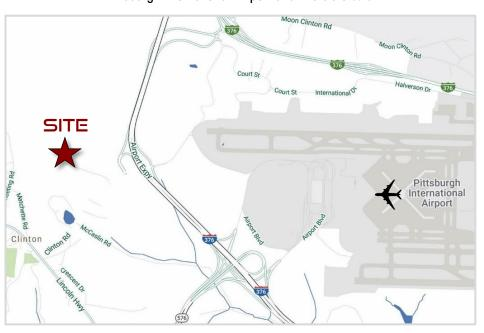


CLIFFORD

### (51) 528 Evans City Beaver Falls **New Brighton** BALL DRIVE Seven Fields Cranber (2004) Valencia Shell Ethane Conway Cracker Plant Economy [19] Wexford Aliquippa North Park West' McCandless Aliquippa Sewickley Sewickley Ross Township Moon (19) SITE 376 Township Clint Kennedy Township Park Robinson Imperial Pittsburgh Oakdale Dormont Sturgeon gettstown McDonald Midway Whitehall Slovan Mt Lebanon Southern Beltway Atlas Bethel Park Upper St Clair Cecil-Bishop Hickory Hendersonville South Park Township McMurray Westland Canonsbu Finleyville Houston Venetia Gambles Wolfdale Wylandville **Eighty Four** Washington Taylorstown Van Voor Laboratory

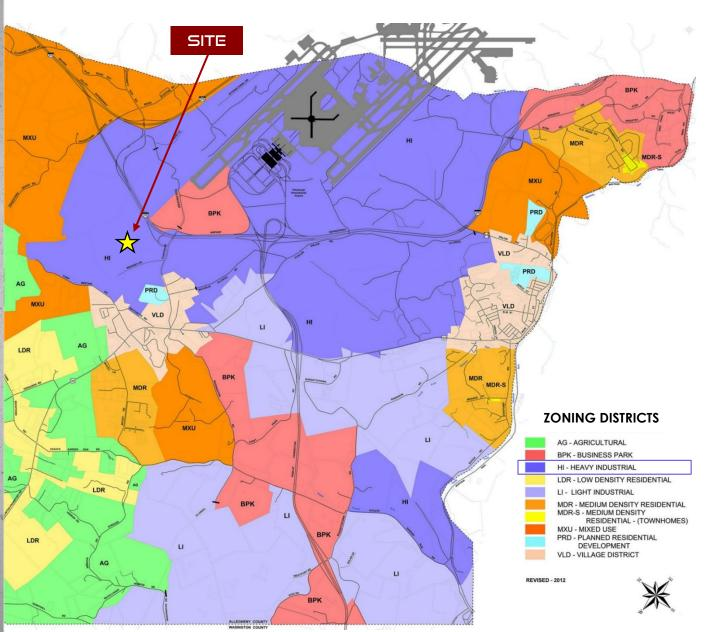
# LOCATION

Located in the immediate vicinity of the Pittsburgh International Airport and Interstate 376



- 3 minutes from the Pittsburgh International Airport
- Less than 20 miles from downtown Pittsburgh
- 220 miles from Harrisburg, PA; 320 miles to Philadelphia





## CLINTON COMMERCE PARK

## FINDLAY CODE 117.410.1 INTENT:

This zoning district is intended to accommodate industrial and manufacturing uses which are characterized by high volume of vehicular traffic, odors, vibrations or glare. It is also the purpose of this district to ensure the appropriate use and development of each site and to minimize or eliminate the impact of the undesirable aspects of industrial operations on current and future land uses of adjacent parcels upon residents of the township.

#### USES:

- Outdoor storage, sales or display areas
- Truck terminal
- Warehouse
- Wholesale business and storage
- Food processing and packing plant
- Large mechanical repair
- Light manufacturing

A complete list of permitted uses is available.